Data Products Released in the Past Year and Products to be Released in the Next Year

Nebraska State Data Center 23rd Annual Data Users Conference Omaha, NE



... or Census, Surveys & Estimates

Population and Housing Census

American Community Survey

Annual Population Estimates

Economic Census and Surveys



Pop Quiz

- If you need a population count, use the American Community Survey data. True or False?
- The American Community Survey measures what characteristics?
- Population <u>counts</u> are produced from the census and counts are updated throughout the decade by the _____program.



2010 Census Data Products Released in:



• 2011

- 2010 Census Redistricting Data (P.L.94-171) Summary File ... released 02/3/2011 – 03/24/2011
- Demographic Profile ... released 05/26/2011
- Summary File 1 (SF1) ... released 06/16/2011 08/25/2011
- Advance Group Quarters Summary File ... released 04/20/2011
 - Data table (P42 from SF 1) showing population in group quarters (7 types)
- Same-Sex Couple Households Supplemental Tables ... released 09/27/2011
 - Same-sex spouse responses are tabulated as reported (not edited during processing to "unmarried partner, as in other standard 2010 Census or ACS data products)

• 2012

- Summary File 2 (SF2) ... released from 12/15/2011 04/26/2012
 - SF2 tables add a new layer of detail to the population and housing topics released last year from the 2010 Census. SF2 offers characteristic data available for up to 331 detailed race and Hispanic origin groups.



2010 Census Data Products Released in: (continued)



• 2012

- Update ... Urban/Rural ... proposed release 10/2012
 - Addition of urban and rural population and housing unit counts ... Blocks
 - Addition of characteristics for urbanized areas and urban clusters ... Urban Clusters
- Summary Population and Housing Characteristics Report Series (CPH-2) ... proposed release 05 – 12/2012
 - Reports for each state, District of Columbia, & Puerto Rico; and a US Summary
- American Indian and Alaska Native Summary File ... proposed release 12/2012
- Public Use Microdata Sample (PUMS) Files ... proposed release 12/2012 04/2013
 - Included age, sex, race, Hispanic or Latino origin, household type and relationship, and tenure data with identifying information removed for PUMAs of 100,000+ population



2010 Census Data Products Released in: (continued)

• 2013

- Congressional District Summary File (113th Congress) ... proposed release 01/2013
 - Retabulation of Summary File 1 for newly redistricted Congressional Districts
- State Legislative District Summary File & Legislative District Geographic Supplement ... proposed release 06/2013
 - Retabulation of Summary File 1 for State Legislative Districts drawn following the 2010 Census
- Population and Housing Unit Counts report Series (CPH-2)
 - ... proposed release 04 09/2013
 - Data tables providing selected historical population and

housing unit counts

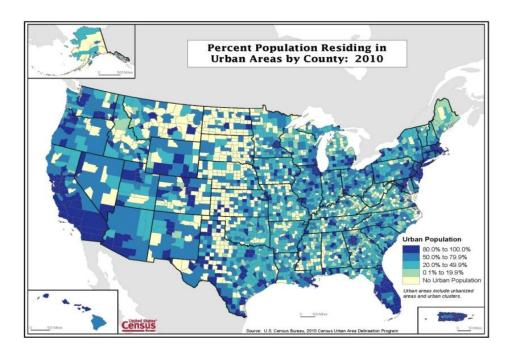


2010 Urban Area Product Release Schedule

- March 26, 2012
 - Press Release with accompanying maps
 - Lists of urban areasTIGER/Line shapefiles
- May June 2012
 - Individual urban area maps
- October 2012

 Summary File 1 updated with urban areas







Data

2010 Census Data Apportionment Data Redistricting Data Center of Population Other Census Data 2010 Census Briefs Interactive Population Map

Read. Watch. Connect. Director's Blog

Connect with Us Multimedia Center Contact Us 2010 Census Mail Participation Rate Map

2010 Census Data

PrintShare this page AAA

2010 Census Briefs

Native Hawaiian and Other Pacific Islander: 2010 Households and Families: 2010 The Asian Population: 2010 The American Indian and Alaska Native Population: 2010 The Older Population: 2010 Congressional Apportionment Housing Characteristics: 2010 The White Population: 2010 The Black Population: 2010 The Hispanic Population: 2010 La Población Hispana: 2010 Age and Sex Composition: 2010 Population Distribution and Change: 2000 to 2010 An Overview: Race and Hispanic Origin and the 2010 Census



American Community Survey Data Products: Data for 2011

- ACS: 2011, 1yr. ... proposed release 9/20/2012
- ACS: 2009 2011, 3yr. ... proposed release 10/2012
- ACS: 2007-2011, 5yr. ... proposed release 12/2012
- ACS: 2007 2011, 5yr. ZIP Code Tabulation Areas (ZCTA) ... will be added to the 5 yr. data release in 12/2012
- No planned release dates for 1yr and 3yr ZCTA data in 2012 ... ZCTA data may only be in the 5 yr. product
- ACS 5 yr. narrative profiles ... will be released in 2013, and will comprise data collected from 2008 – 2012. The reason has to do with the fact that several new questions were added to the survey in 2008



2005-2009 ACS County-to-County Migration Files ... (released 3/28/2012)

- These estimates show how many people migrated from one specific county to another during the course of a year ... the first such numbers published since these data were collected as part of the 2000 Census.
- The 2005-2009 American Community Survey County-to-County Migration Files provide tables for each county in the nation, showing both "inflows" and "outflows."
- Later this year, a file from the 2006-2010 ASC 5-yr estimates, is planned to be released showing county-to-county flows by demographic characteristics, such as age, sex, and race and Hispanic origin.



2006-2010 ACS American Indian and Alaska Native Tables

- These new data products use ACS data aggregated over a 5-yr period to provide estimates of detailed social, economic, and housing characteristics for many race, tribal, Hispanic and ancestry population at multiple levels of geography.
- Detailed tables on topic such as educational attainment, fertility, nativity, citizenship, income, poverty, and homeownership are iterated for many racial and ethnic population groups.



The Foreign-Born Population in the United States: 2010 ... released 5/10/2012

- This report based on 2010 ACS estimates, examines difference in characteristics among foreign-born region-of-birth groups on a wide range of topics that include household, are, sex, marital status, fertility, period of entry into the United States, naturalization and citizenship status, language, education, labor force, occupation, health insurance coverage, income and poverty.
- The report also compares such characteristics by the foreign-born and native-born populations.



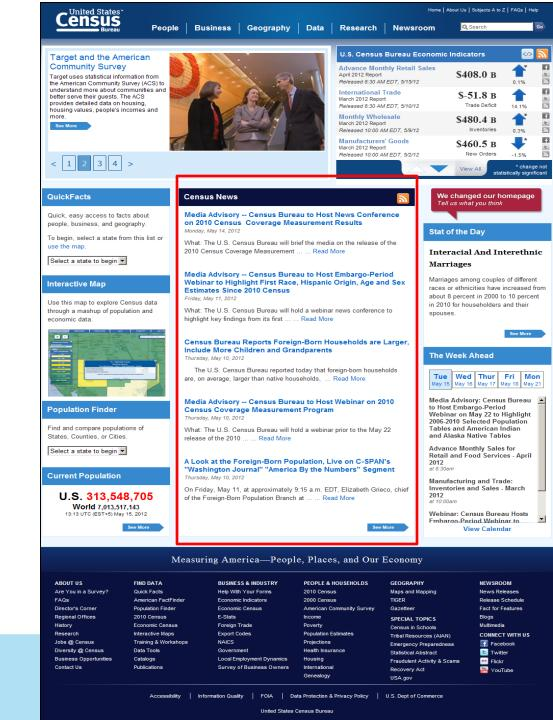
Schedule of New Estimates

The annual population & housing unit estimates are released on a flow basis throughout the year, beginning with the national & state total estimates release in December and ending with the state & county housing unit estimates release during the following

summer

| Population Detail | Latest Date Available | Date of Next Release |
|--|-----------------------|-------------------------|
| National & State population & demographic components of population change | 7/1/2011 | 12/2012 (7/1/2012 data) |
| State population 18 & over | 7/1/2011 | 1/2013 (7/1/2012 data) |
| County population & demographic components of population change | 7/1/2011 | 4/2013 (7/1/2012 data) |
| Metro & Micropolitan statistical area population & demographic components of population change | 7/1/2011 | 4/2013 (7/1/2012 data) |
| National, State, and County populations by age, sex, race, & Hispanic origin: July 1, 2011 | 7/1/2009 | 5/2012 |
| National, State, and County housing units | 7/1/2009 | 6/2012 |
| Incorporated place and minor civil division population | 7/1/2009 | 6/2012 |

The Census Bureau homepage lists some of the most current press & product releases



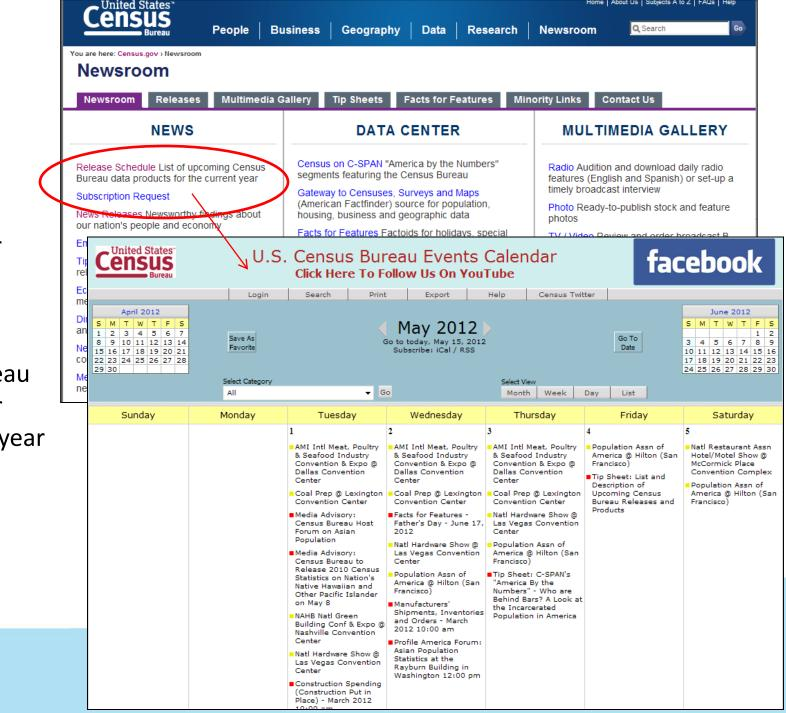


Best Way to Stay Current on Census Releases ... Newsroom @ census.gov

| Census Bureau People Busine | ess Geography Data Research Newsro | Home About Us Subjects A to Z FAQs Help | |
|---|--|--|--|
| You are here: Census.gov > Newsroom > Releases Newsroom | | | |
| Newsroom Releases Multimedia Galle | ry Tip Sheets Facts for Features Minority Links | | |
| DECENNIAL & ACS | OTHER RELEASES | EMBARGOED RELEASES | |
| Visit the 2010 News or the ACS Media Tool Kit May 14, 2012 Media Advisory — Census Bureau to Host News Conference on 2010 Census Coverage Measurement Results | May 11, 2012 Media Advisory — Census Bureau to Host Embargo-Period Webinar to Highlight First Race, Hispanic Origin, Age and Sex Estimates Since 2010 Census May 10, 2012 | 2010 Census African American Aging Population Amer. Indian & Alaska native American Community Survey (ACS) | |
| May 10, 2012 Media Advisory — Census Bureau to Host Webinar on 2010 Census Coverage Measurement Program May 8, 2012 | Census Bureau Reports Foreign-Born Households are Larger, Include More Children and Grandparents Oficina del Censo Informa que los Hogares de la Población de los Estados Unidos Nacida en el Extranjero son más Grandes, Incluyen más Niños y Abuelos | Asian Business Ownership Census 2000 Census in Schools Children | |
| 2010 Census Shows More than Half of Native Hawaiians and Other Pacific Islanders Report Multiple Races May 2, 2012 | A Look at the Foreign-Born Population, Live on C-SPAN's "Washington Journal" "America By the Numbers" Segment May 7, 2012 | Communication Industries Construction Industries County Business Patterns | |
| Media Advisory — Census Bureau to Release 2010 Census Statistics on Nation's Native Hawaiian and Other Pacific Islander Population | Health and Well-Being of Older Populations in Six Low- to Middle-Income Countries Examined in Census Bureau Report May 4, 2012 | Director's Corner Drop-in Articles Economic Census Economic Surveys | |
| April 26, 2012 Census Rureau Deleases New Dace and Ethnic | Tip Sheet Number 09 — May 4, 2012 | Education Employment & Occupations | |

Release **Schedule** Calendar ... just another way to keep up with upcoming **Census Bureau** products for the current year

United States



Home | About Us | Subjects A to ∠ | FAQs | Help

FOR IMMEDIATE RELEASE: THURSDAY, MAY 10, 2012

Census Bureau Reports Foreign-Born Households are Larger, Include More Children and Grandparents

The U.S. Census Bureau reported today that foreign-born households are, on average, larger than native households, have more children under age 18, and are more likely to be multigenerational.

The average size of foreign-born households (3.4 people) was larger than that of native-born households (2.5 people). About 62 percent of foreign-born family households included children under 18, compared with 47 percent of native-born households. Multigenerational households, with three or more generations living together, were more common among foreign-born (10 percent) than native-born (5 percent) family households.

Among the regions of birth, family households with a householder born in Latin America and the Caribbean were the most likely to include children under 18 (70 percent), followed by Africa (67 percent), Oceania (60 percent) and Asia (56 percent). Families with a householder born in Northern America or Europe (both less than 40 percent) were less likely to include children under 18 than native-born households. (Oceania consists of Australia, New Zealand, Melanesia, Micronesia and Polynesia; Northern America consists of Canada, Bermuda, Greenland, and St. Pierre and Miguelon.)

A family household consists of a householder and one or more people living together who are related to the householder by birth, marriage or adoption. About 77 percent of foreign-born households were family households, compared with 65 percent of native-born households.

These data come from *The Foreign-Born Population in the United States: 2010*, a new report about the characteristics of the nation's foreign-born population from the 2010 American Community Survey (ACS). The report also examines differences among foreign-born region-of- birth groups on a wide range of topics that include age, sex, marital status, fertility, period of entry into the United States, naturalization and citizenship status, language, education, labor force participation, occupation, health insurance coverage, income and poverty.

Release Information

CB12-79

Contact: Melanie Deal Public Information Office 301-763-3030

Press kit

Subscribe for Updates

BY RSS: What's this? XML Foreign-Born Population



Censuses, Surveys and Estimates

2010 Census—counts people & housing units

American Community Survey—estimates demographic, social, economic characteristics of people & housing stock

Population estimates—estimates number of people



Questions and Answers...

