

University of Nebraska at Omaha DigitalCommons@UNO

Publications since 2000

Center for Public Affairs Research

2010

5-Year Nebraska Net Migration Rates for Non-Hispanic Whites by Age for 2000-2010 using Two 5-Year Periods

David J. Drozd University of Nebraska at Omaha, ddrozd@unomaha.edu

Follow this and additional works at: https://digitalcommons.unomaha.edu/cparpublications



Part of the Public Affairs Commons

Please take our feedback survey at: https://unomaha.az1.gualtrics.com/jfe/form/ SV_8cchtFmpDyGfBLE

Recommended Citation

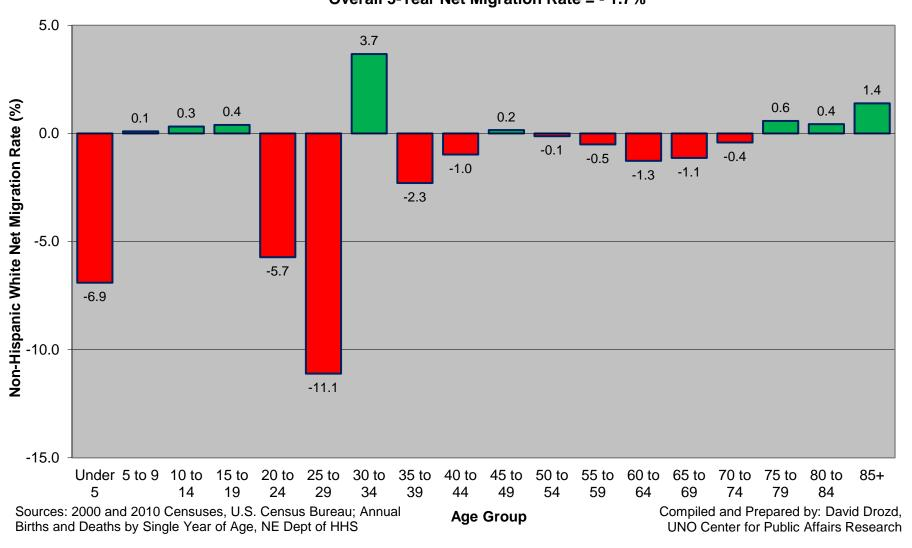
Drozd, David J., "5-Year Nebraska Net Migration Rates for Non-Hispanic Whites by Age for 2000-2010 using Two 5-Year Periods" (2010). Publications since 2000. 455. https://digitalcommons.unomaha.edu/cparpublications/455

This Report is brought to you for free and open access by the Center for Public Affairs Research at DigitalCommons@UNO. It has been accepted for inclusion in Publications since 2000 by an authorized administrator of DigitalCommons@UNO. For more information, please contact unodigitalcommons@unomaha.edu.



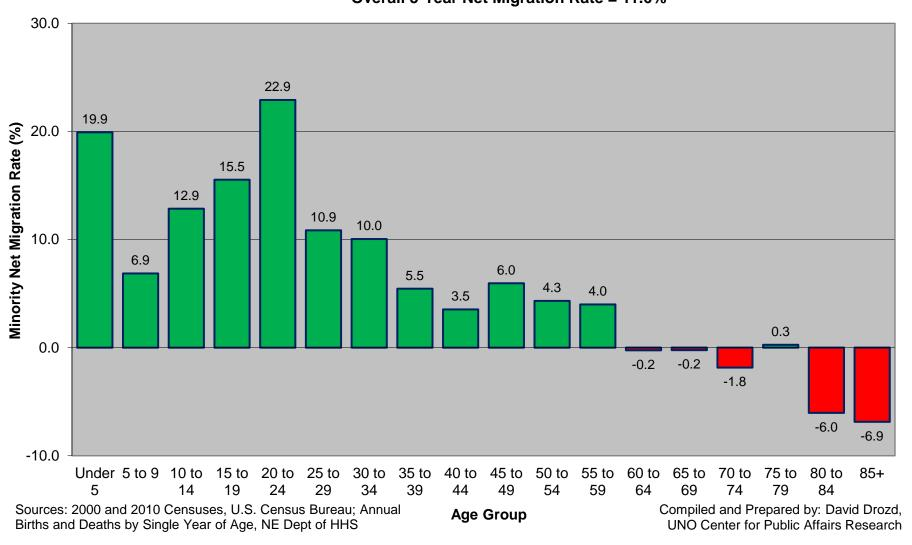
5-Year Nebraska Net Migration Rates for Non-Hispanic Whites by Age for 2000-2010 using Two 5-Year Periods

Overall 5-Year Net Migration Rate = - 1.7%



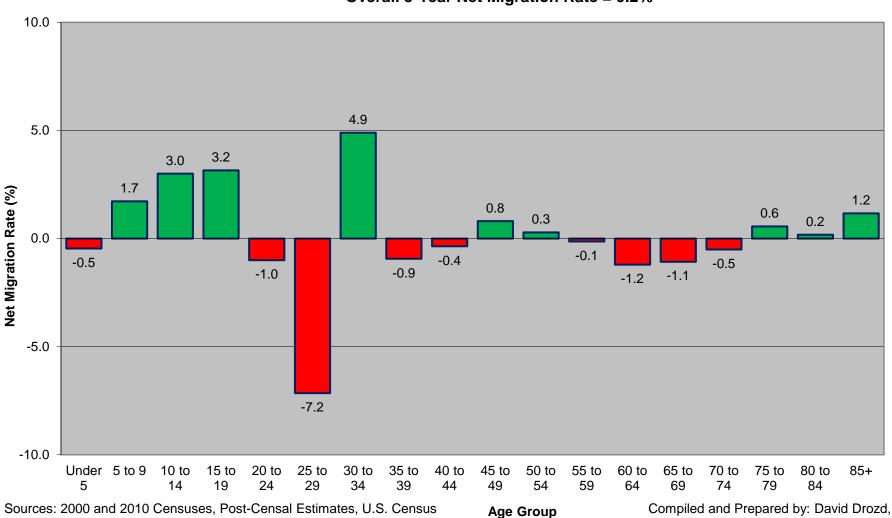
5-Year Nebraska Net Migration Rates for Minority Population Groups by Age for 2000-2010 using Two 5-Year Periods

Overall 5-Year Net Migration Rate = 11.6%



Nebraska 5-Year Net Migration Rates for 2000-2010 by Five-Year Age Groups using Two 5-Year Periods

Overall 5-Year Net Migration Rate = 0.2%



Bureau; Annual Births and Deaths by Single Year of Age, NE Dept of HHS

UNO Center for Public Affairs Research